

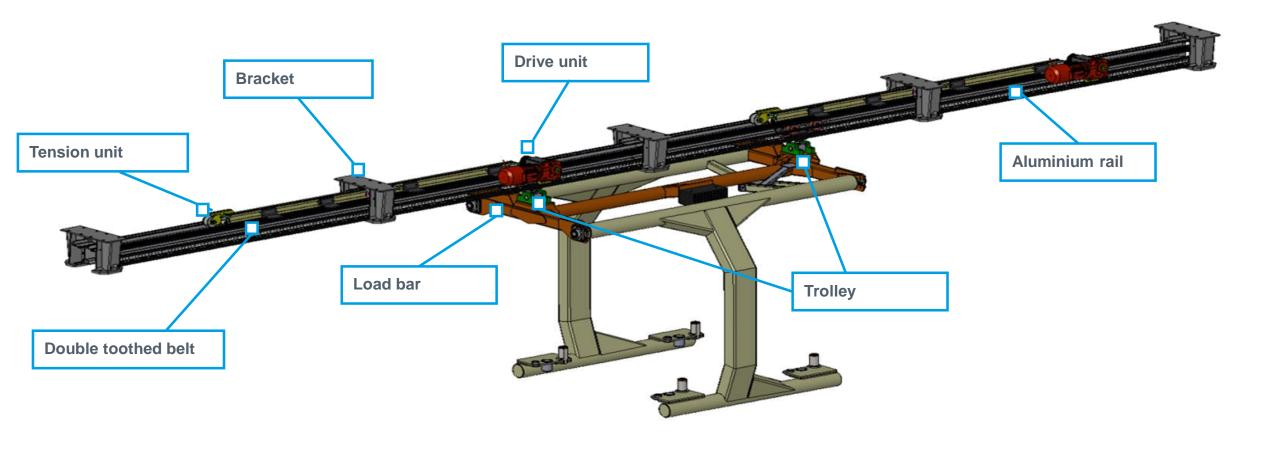




The Twin Trolley System® (or T.T.S.®) is a system of modules used for the handling of loads in BiW, PS and FA

### **Base modules**







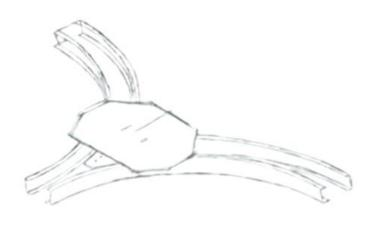


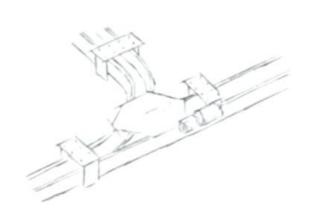
**How it works** 

### Twin Trolley System® How it works



### Every kind of layout









- The modules may be combined in many different ways
- The layout is completely customizable by adding switches, vertical and horizontal bends in the free stretches between one drive unit and the next

### **How it works**



■ The movement comes essentially from two trolleys



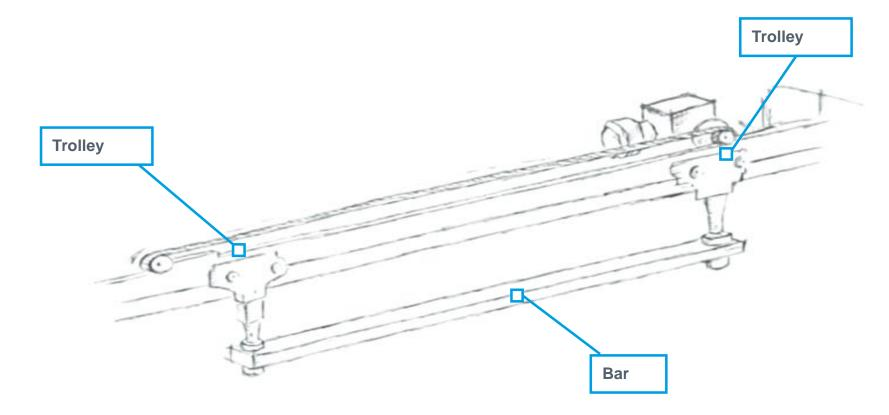


### That's why we call it twin

### **How it works**

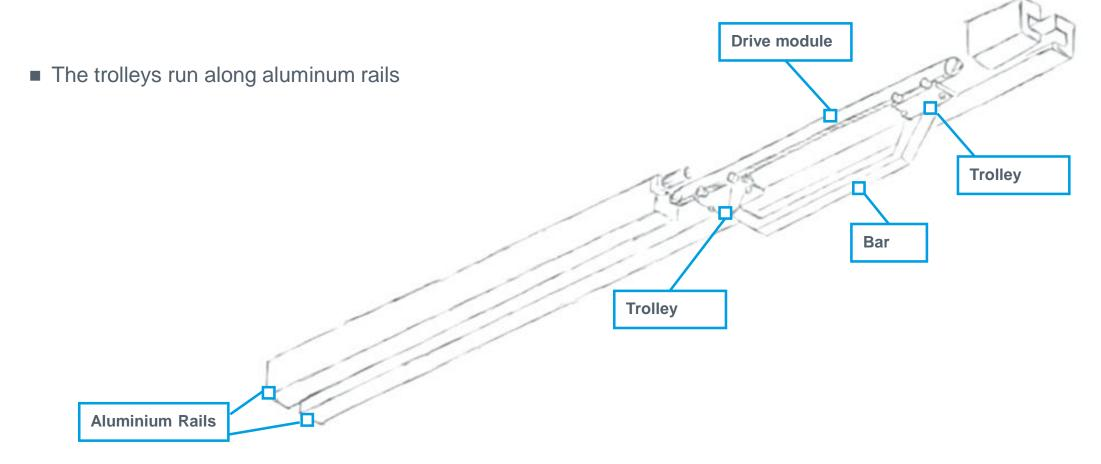


■ The trolleys are connected by a bar comprised of different default lengths, according to the required payload





### **How it works**

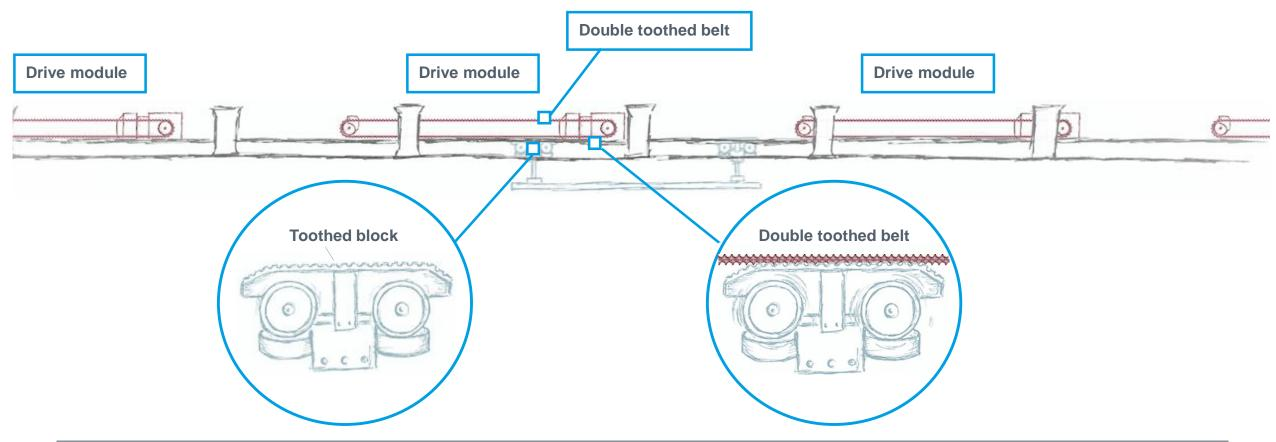


■ On the upper part of the rail, at specific default distances, drive modules & free stretches build the line one after the other

### CPM

### **How it works**

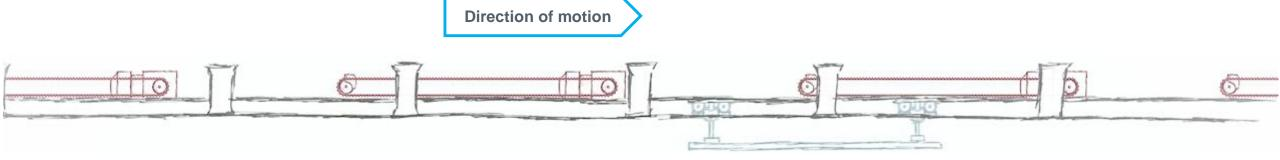
- Twin trolleys are moved along the rail by "drive modules"
- Toothed blocks installed on the trolleys connect to a double toothed belt attached to a drive module facilitating the movement



### **How it works**



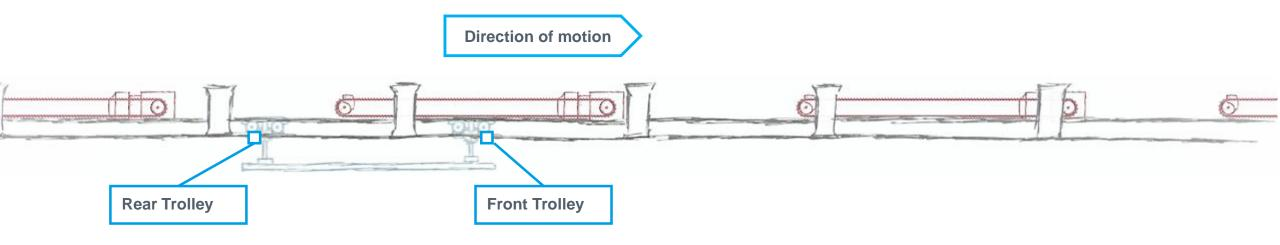
■ The trolleys, connected by a bar, move simultaneously from one drive module to another



### **How it works**



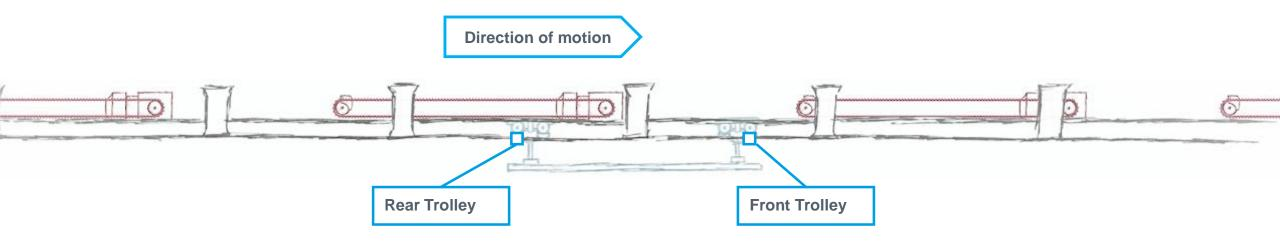
■ First the front trolley reaches the rail-drive module where it receives its motion and move forward, pulling with it the rear trolley, which is now running in the free stretch



### **How it works**



■ Then, as the front trolley is moving forward, the rear trolley reaches the rail-drive module, receives its motion and pushes the front trolley, allowing the front trolley to then run free





# This alternation in movement between the two trolleys creates a continuous and harmonic process

### **How it works**



So we can have the drive module

- facilitating the motion of both trolleys at the same time
- of the front trolley alone, while the trolley in the rear runs free
- of the rear trolley alone while the front trolley runs free



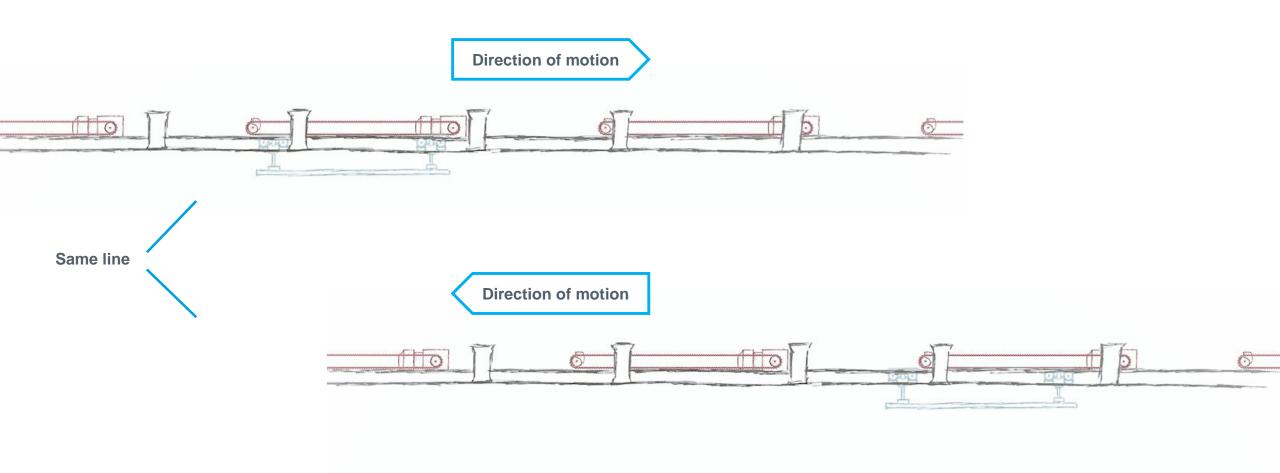
In fact one trolley alone is able to move the entire payload



# And, just imagine? The motion is possible in both direction!

### **How it works**

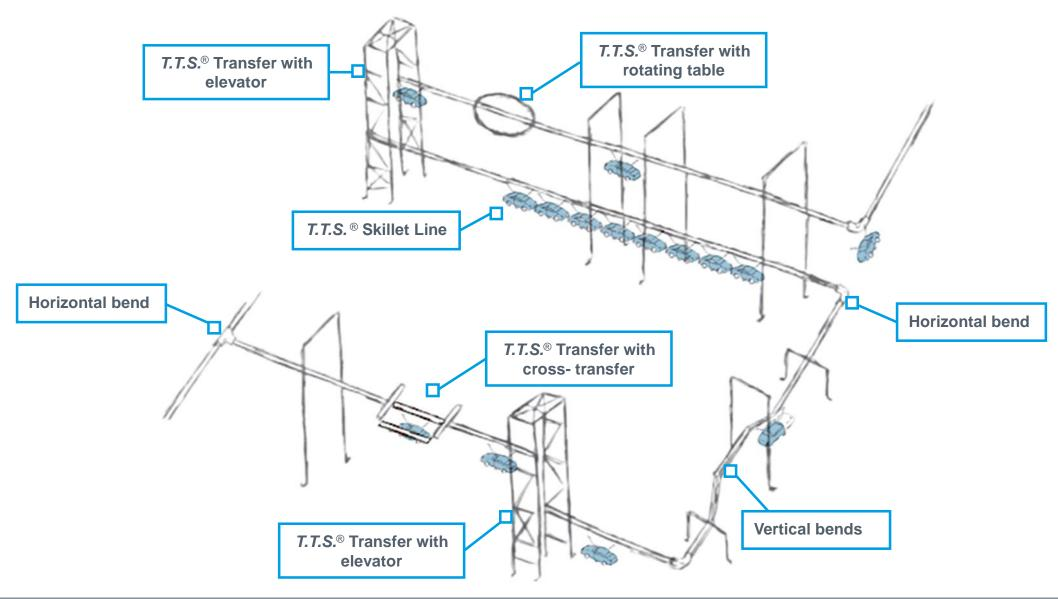






## Numerous and quick layout reconfigurations possible









**Added values** 



### **Simple**

- 5 components
- Infinite solutions



### **Flexible**

- Overhead or Floor conveyor
- Motion in both directions
- Continuous or Stop-and-Go Movement
- Flexible in length and height, easy to integrate into existing buildings and systems, no structural impacts
- Probably the most compact system available in the market



### Reliable

- Standardized components
- High quality level
- Long life cycle
- Lean design



### **Cost-effective**

- Complex layouts at reasonable cost
- Low ramp-up time
- Short build up time
- Plant extensions and reconfiguration with minimal effort
- Possibility to re-use modules and components for different applications
- Low cost of assembly, transport and building work
- Low cost of installation, maintenance, repair



### Sustainable

- Low energy consumption
- Silent operation
- No lubrication
- Reduced spaces needed





**Product range** 

### TTS® classic




- Medium payloads
- Top speed 100m/min



### Twin Trolley System® TTS® light



- Light components and bodies
- Payloads up to 500kg
- Top speed 120m/min



### Twin Trolley System® TTS® heavy



- Heavy loads duties (cars / trucks / aircraft parts)
- Payloads up to 6,500kg
- Top speed 40m/min

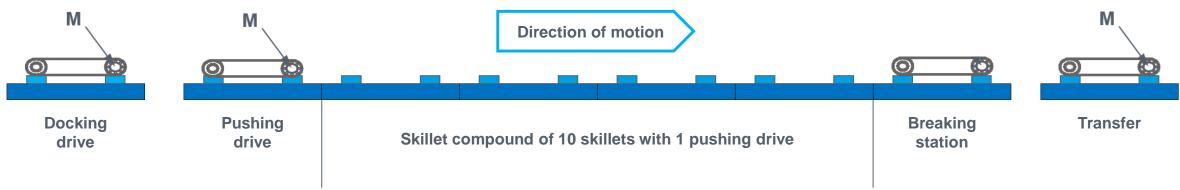


### TTS® skillet









### **TTS®** inverted



■ Floor Conveyor

Advantages of T.T.S.® Inverted:

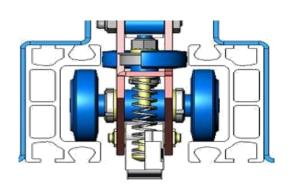
- Narrow construction
- Easy to inspect




### Twin Trolley System® TTS® chain



- Drive chain for special requirements
- (e.g. temperature, contamination)








### TTS® transfer



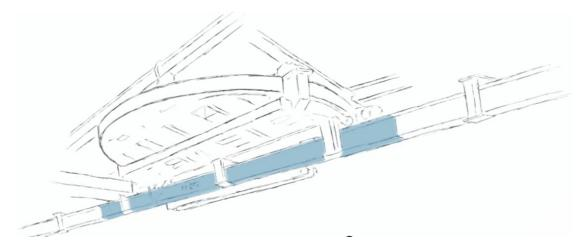
- Handling of equipment for automatic stations
- It can be equipped with rotating tables, elevator, switches



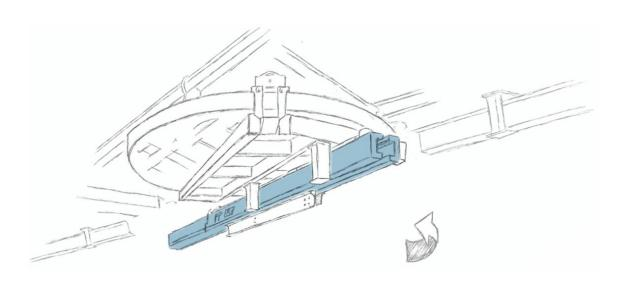
### TTS® transfer – Special applications



- With rotating table
- To change direction in confined spaces (90° to 180°)





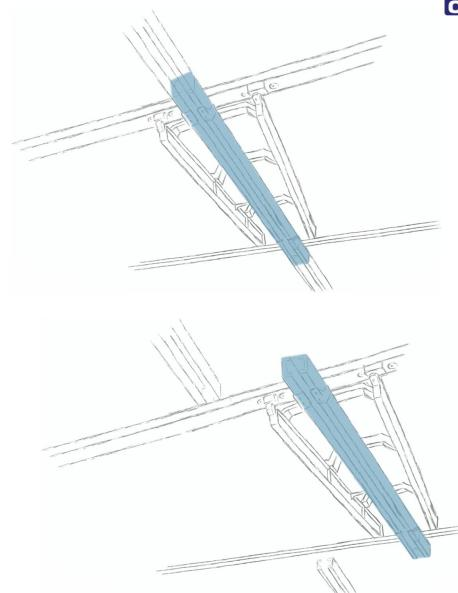


### **TTS**<sup>®</sup> transfer - Special applications



- With cross-transfer
- For a 2-transfer, for example to perform maintenance loops outside the main line

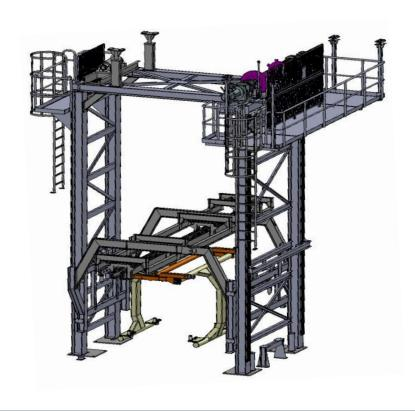


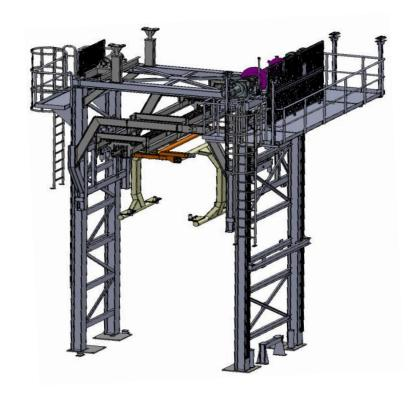


### **TTS**<sup>®</sup> transfer - Special applications



- With elevator
- for vertical transfers / height changes






TTS® for FAStplant®



■ The TTS® with a high-precision vertical adjustable and rotating carrier on board can be easily integrated in a **FAStplant**®, a modular production system.





# Twin Trolley System® The real alternative to the traditional conveyor systems





### Over 60km of TTS® have been installed worldwide

## 3 continents, 30 customers, over 30 plants



www.durr.com

### Twin Trolley System® Conveyor System for BiW, PS, FA

"Subject to change. The information in this presentation contains only general descriptions or performance characteristics, which may vary in different cases. The requested performance characteristics are only binding it they are expressly agreed in the contract."

CPM S.p.A. Via San Luigi 4 10092 Beinasco (TO) Italy

+39 011 3988-414 claudio.zancolo@cpm-spa.com

